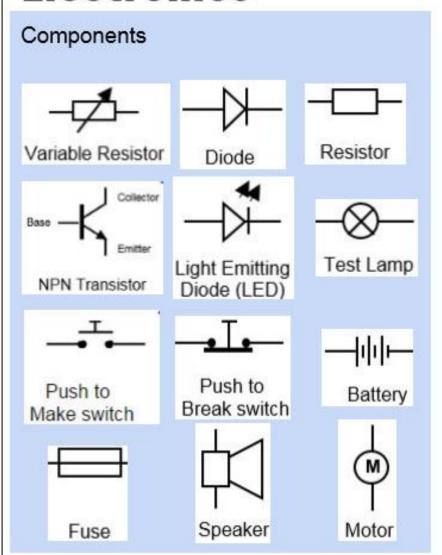
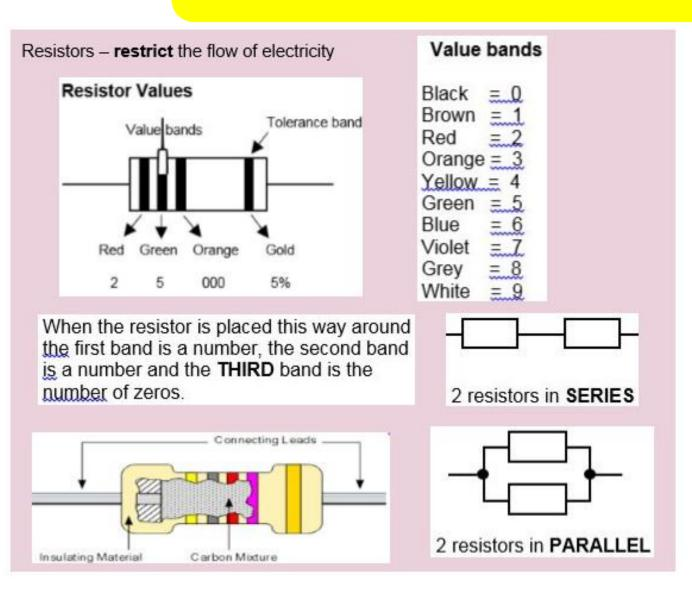
Year 7 Knowledge organiser Steady Hand Tester

Electronics





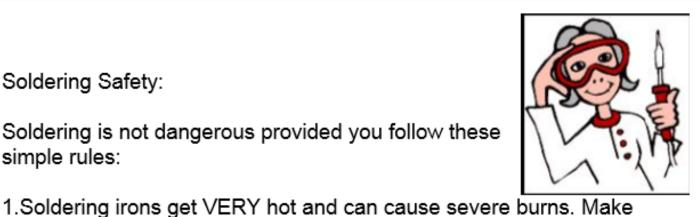
Electronics





Soldering Safety:

Soldering is not dangerous provided you follow these simple rules:

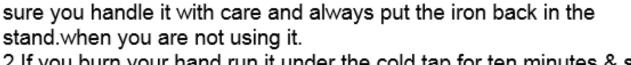


Soldering Iron



Side Cutters

Wire strippers





2.If you burn your hand run it under the cold tap for ten minutes & see a first-aider.

Soldering Iron

3.Make sure you work in a well ventilated area and use any fume extraction that may be available.



4. Wear goggles. These will protect your eyes from any small pieces of wire that may fly off as you snip them with the wire cutters.

5. Most soldering irons run directly from the mains. Take great care that you do not burn the flex as you could electrocute yourself or someone who uses the iron after you.

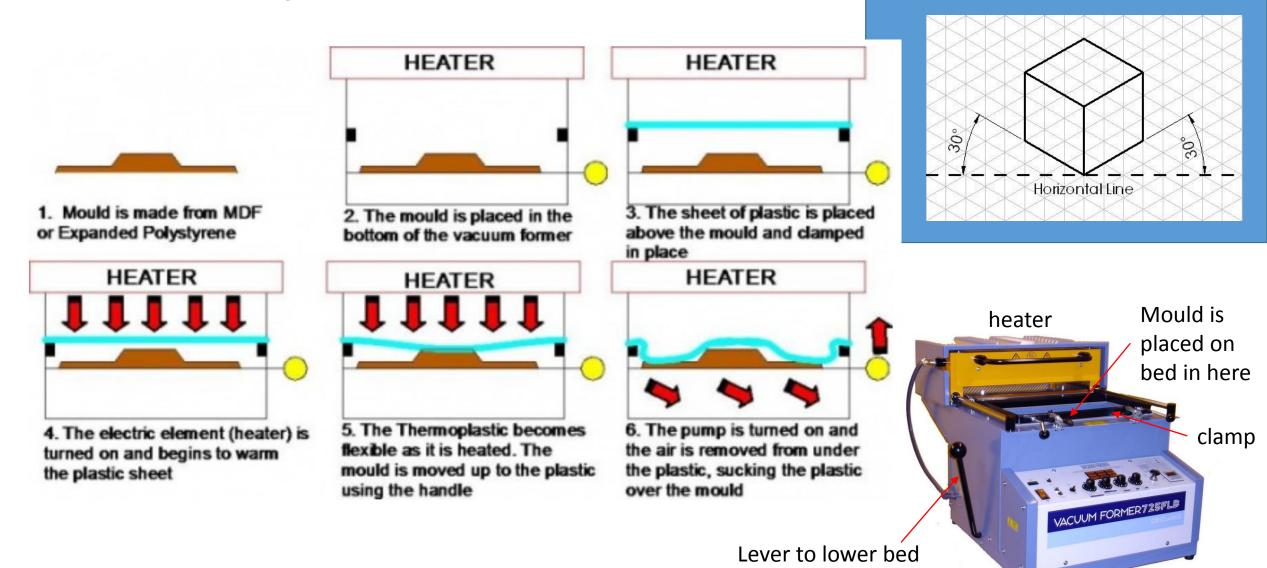
6. Never flick solder off the tip of the iron, to clean it rub it on the moistened sponge

7.Be careful of loose cables – do not have them in your walk way or where they can be pulled.

Long nose pliers

Solder

Vacuum Forming Step by Step:



Isometric Drawing